

# Dallas County COVID-19 Monitoring Data June 3, 2020

<u>Image Source: https://www.wfaa.com/article/news/health/coronavirus/coronavirus-updates-in-dallas-fort-worth-saturday-april-25/287-9fb7f0e0-2d6d-44fa-b48d-b0d29047f63e</u>

# Today's COVID-19 Risk Level

STAY HOME STAY SAFE CAUTION

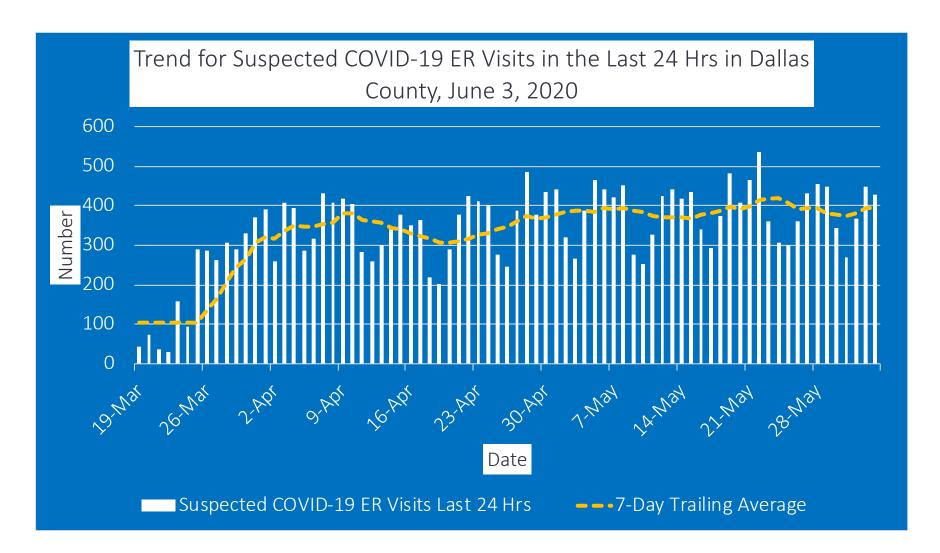
**EXTREME** 

PROCEED CAREFULLY

NEW **NORMAL** UNTIL **VACCINE** 

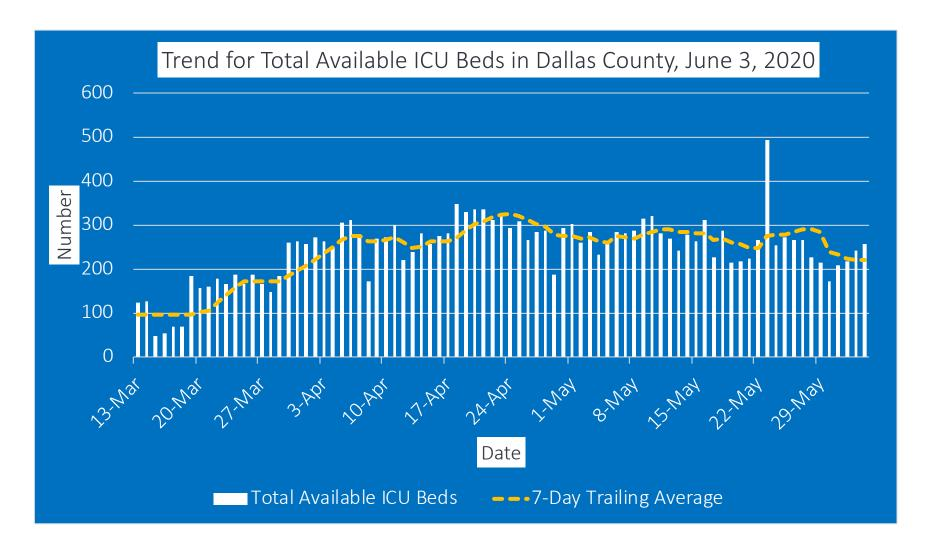


## Suspected COVID-19 ER Visits Last 24 hrs and 7-Day Trailing Average



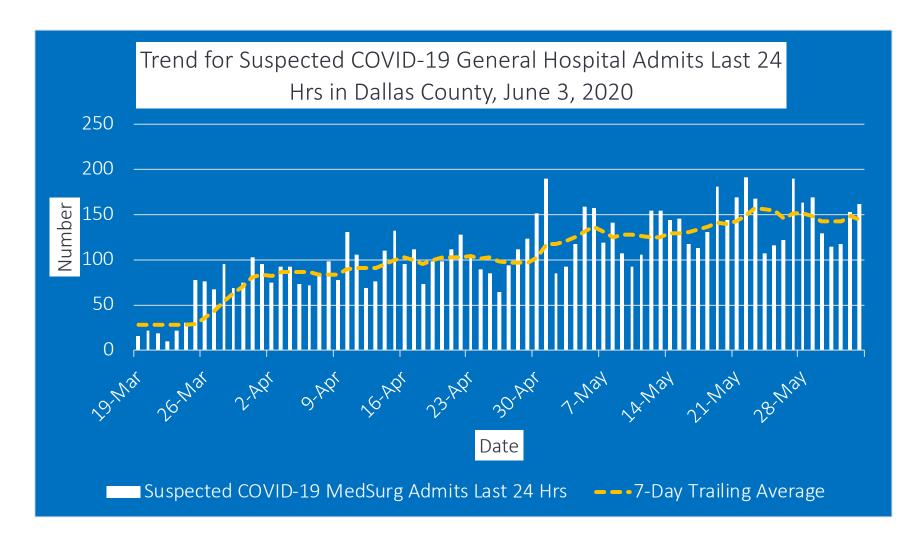
427 ED Visits (↓20 from the previous day)

# **Available ICU Beds and 7-Day Trailing Average**



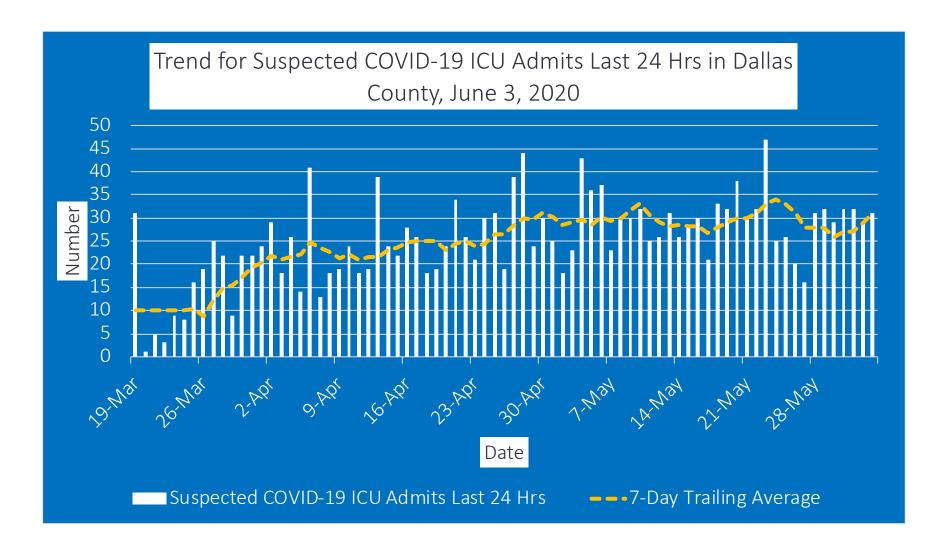
258 ICU BEDS († 17 from the previous day)

### **Suspected COVID-19 General Hospital Admissions and 7-Day Trailing Average**



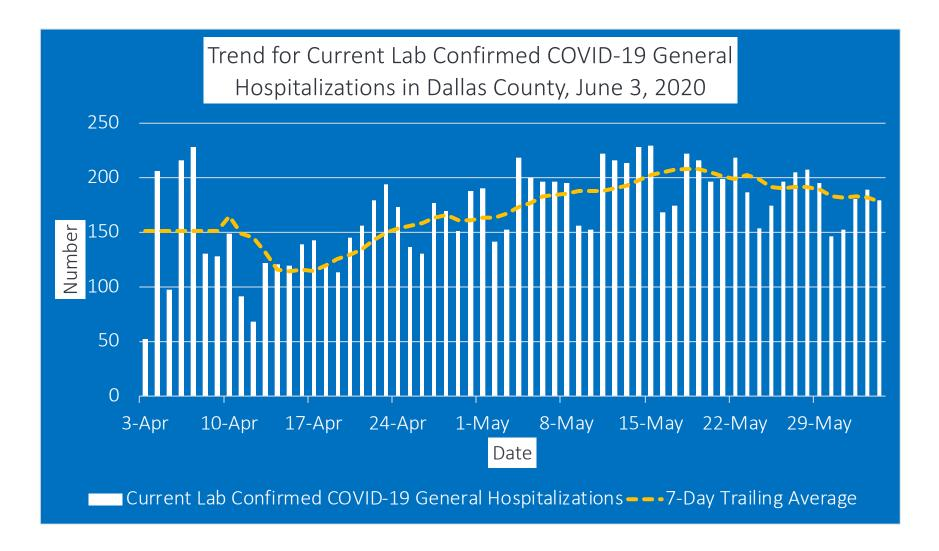
161 Suspected
COVID-19 General
Hospitalizations
(\$\dagger\$8 from the
previous day)

### Suspected COVID-19 ICU Admissions Last 24 hrs and 7-Day Trailing Average



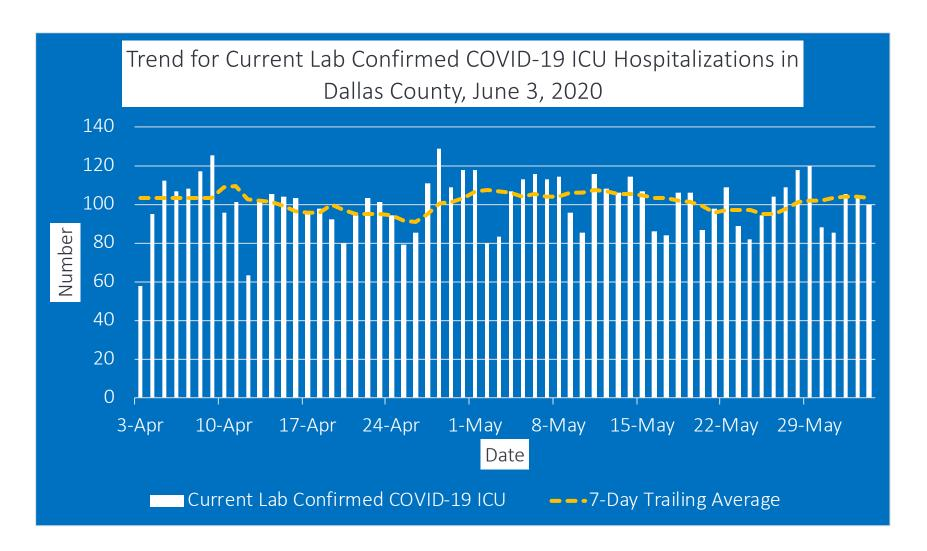
31 Suspected COVID-19 ICU Admissions († 2 from the previous day)

#### **Current Lab Confirmed COVID-19 General Hospitalizations and 7-Day Trailing Average**



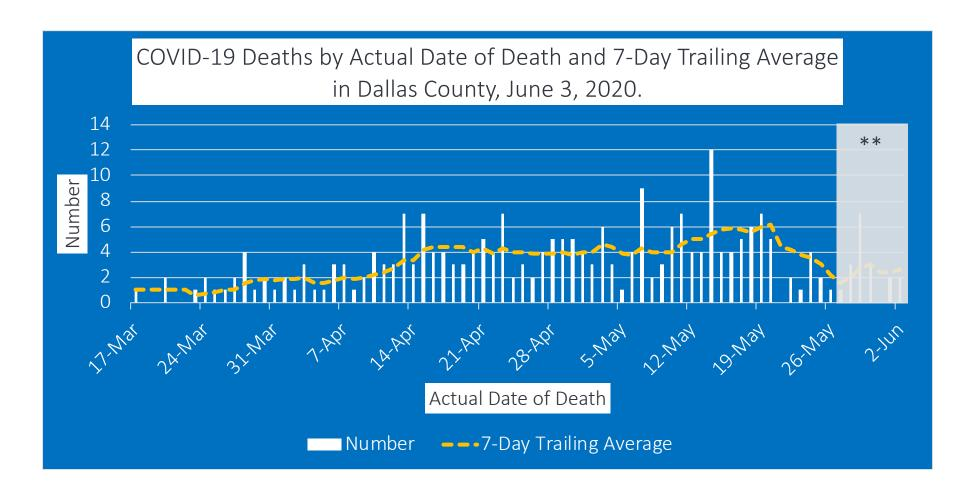
179 Confirmed COVID-19 General Hospitalizations ( 10 from the previous day)

#### **Current Lab Confirmed COVID-19 ICU Hospitalizations and 7-Day Trailing Average**



100 Confirmed COVID-19 ICU Admissions (↓4 from the previous day)

#### **COVID-19 Deaths by Actual Date of Death and 7-day Trailing Average**



Data Source: Dallas County Health and Human Services.

<sup>\*\*</sup>Data are incomplete for the most recent dates. Average reporting lag = 4.3 days (Range = 0 - 52 days)

Mortality data are updated as we receive additional death reports